
seika.de®





Features

- low noise and low drift
- 2-wire connection power supplied by current loop
- loop current limitation
- integrated reverse polarity protection
- highly stable sensor supply voltage
- protection against reverse polarity of sensor connection

- sensor signal matching to a 4...20mA, 2-wire interface
- zero position and gain adjustable via potentiometers
- electronic components hermetically sealed
- optionally frequency programmable, active 3rd order low pass filter
- optional high pass filter
- different connector options

Description

The NV6a amplifies, filters and normalizes the output signals of SEIKA sensors. The symmetrical output signal enables unproblematic subsequent signal processing on the basis of 4...20mA current loop technology.

The NV6a does not require a separate supply voltage, as the internal operating voltage feeds off the current loop. The NV6a furthermore provides a highly stable 5V sensor supply voltage with short circuit current limitation.

Multiple internal switching variants allow for optimal adaptation of signal processing parameters, such as settling time, filter cut-off frequencies and amplification and zero point adjustment, to the measuring task.

Application

The NV6a has its application anywhere a SEIKA sensor is, without much expenditure and under optimal compatibility, to be connected to measuring equipment operating on 4...20mA, 2-wire current loop basis and subsequent adjustment of amplification and zero position are necessary.

Typical applications are the coupling with memory programmable control systems and the signal transmission over long distances with little transmission line setup.

Technical Specifications

Terminal voltage	10V 30V (reverse polarity protected to -70Volt)
Minimum loop current excluding sensor	2.5mA 3.5mA
Maximum loop current	22mA 26mA
Operating temperature	-40+85°C
Internally generated sensor supply voltage	+5.00 Volt
Temperature drift of sensor supply voltage	20 ppm/Kelvin
Maximum allowable sensor current	approx. 2mA
Signal loop current range	420mA
Zero current	12mA
Compensation range of sensor offset voltage U_{S_offset}	2.3V 2.7V (larger ranges, e.g. for B1 in Z direction on request)

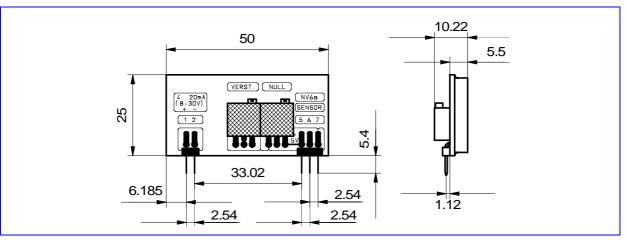
SEIKA Mikrosystemtechnik GmbH - Ellharter Str.10 - D-87435 Kempten - Tel: 0831-25532 Fax: 0831-25534 Internet: http://www.seika.de - http://www.seika.net - Email: seika@seika.de

seika.de®

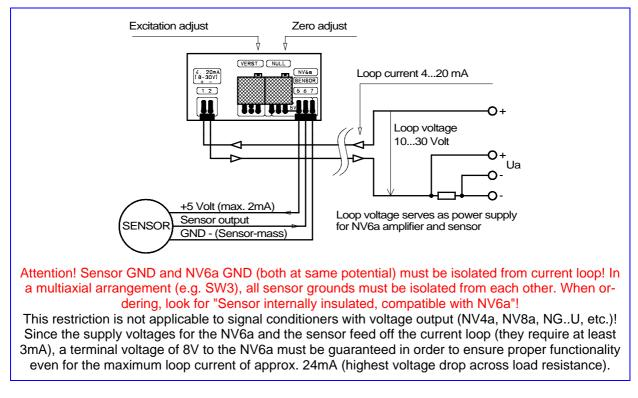


Amplification range with respect to a loop current of 12±8mA	$U_{S_{offset}} \pm 100 mV$, $U_{S_{offset}} \pm 300 mV$ (on request)
Maximum load resistance at 24V supply voltage	500 Ohm
Signal-to-noise ratio	30µVs.s.
Signal-to-noise ratio with standard sensors	> 65dB
Frequency range	010Hz, 0200Hz, 01kHz, custom ranges on request
Electrical connections	pin connector 2.54mm, length 5.7mm, Ø 0.63mm gold-plated soldering pads optional

Dimensions (in mm)



Connections



SEIKA Mikrosystemtechnik GmbH - Ellharter Str.10 - D-87435 Kempten - Tel: 0831-25532 Fax: 0831-25534 Internet: http://www.seika.de - http://www.seika.net - Email: seika@seika.de